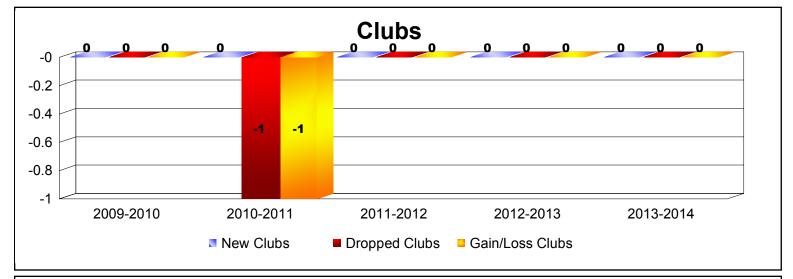
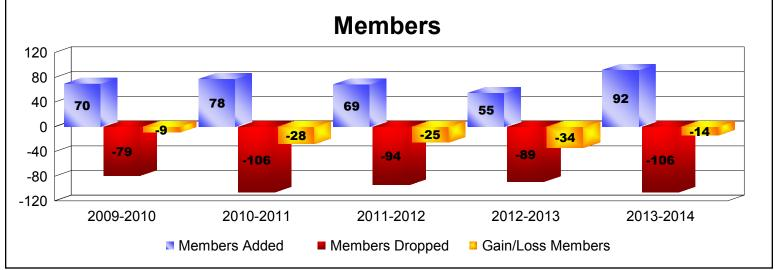
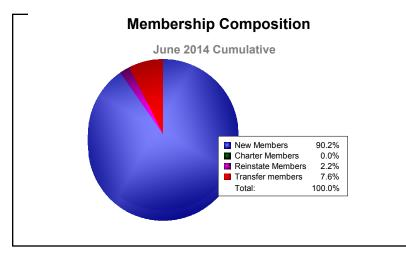
District 101 P

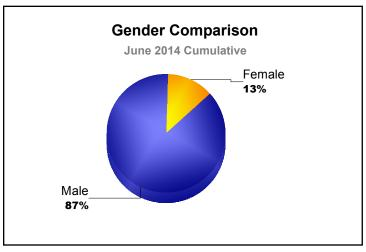
As of June 2014 Cumulative

Year	New Clubs	Dropped Clubs	Gain/ Loss Clubs	New Members	Charter Members	Reinstate Members	Transfer Members	Total Member Added	Total Members Dropped	Gain/ Loss Members
2009-2010	0	0	0	67	0	1	2	70	-79	-9
2010-2011	0	-1	-1	73	0	3	2	78	-106	-28
2011-2012	0	0	0	62	0	4	3	69	-94	-25
2012-2013	0	0	0	51	0	0	4	55	-89	-34
2013-2014	0	0	0	83	0	2	7	92	-106	-14
Average	0	0	0	67	0	2	4	73	-95	-22









MBR0065 Page 1 of 1 9/2/2014 12:32:45PM